



# **MPF 44** Max Power 44kVA





Туре	Diesel, 4 Stroke
Cooling system	Water
Cylinders	4
Displacement (c.c cu.in)	3108 - 189,4
Engine output (hp)	54,7
RPM	1500
Injection system	Direct
Governor	Mechanical
Lubrification system	Forced
Oil sump capacity (L - gal)	10 - 2,2
Stop system	Solenoid
Fuel tank capacity (L - gal)	50 - 13,1
Autonomy 3/4 load (h)	8,9
Starter battery (Ah-V)	80 -12
Battery charger (Ah-V)	30 -12
Starter motor (kW-V)	1,4 / 12

Туре	Brushless, Synchronous, 4 poles, selfexcited
Regulation	Electronic
Voltage (V)	400 / 230
Frequency (Hz)	50
3-Phase data	
Voltage (V)	400
Max. output (kVA)	44
Cont.output (kVA)	40
Power factor (cos ø)	0,8
Single-Phase data	
Voltage (V)	230
Max. output (kVA)	14,7
Power factor (cos ø)	1
Insulation class	Н
Voltage stability	±2%
Frequency stability	±2,5%

## Soundproof cabin

• With frame and openable hoods made of steel panels and epoxidic paint.

#### **Engine**

- Easy access in case of maintenance to the feeding system, lubrification system and air filter.
- Safety stop in case of low oil pressure.
- Safety stop in case of high water temperature.
- Oil and fuel filters are easily accessible and easily replaceble.
- Oil cooled engine with radiator.

#### Control panel

- The mase control panel for manual starting and stopping has been designed and built to combine all the control instruments and warning lights and protections both for the engine and the generator.
- Control panel is made of painted steel plate and include the following main equipment:
  - Voltmeter 4-pole circuit breaker and earth fault device 3-pole magnetothermal switch 16A • 1-pole magnetothermal switch 16A
  - Electronic device for automatic shutdown of the engine in case of HWT and LOP • Emergency stop pushbutton • Ignition key • Warning light for high cooling water temperature and low oil pressure • Hourmeter

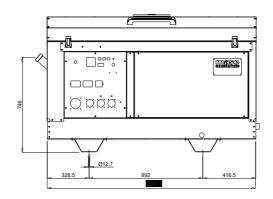
Socket 63A 400V 3P+N+G • Socket 16A 400V 3P+G N°2 Sockets 2P+G 230V 16A

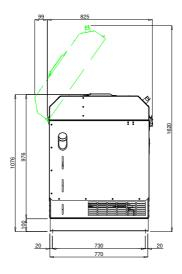
#### Generator

- Synchronous, 4 poles, self-excited
- Rotor and stator epoxidic resin coated against enviromental
- Rotor dynamically balanced.
- Insulation class H

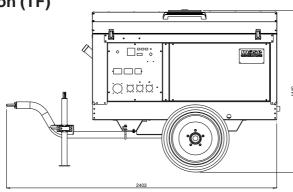


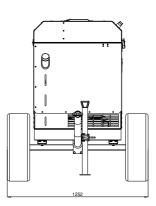
# STANDARD version (BA)



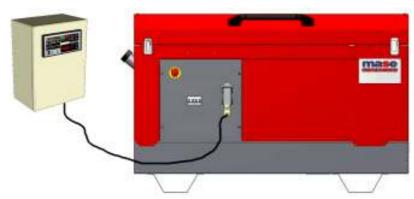


## **FIXED TOW version (TF)**





#### Automatic control panel and transfer switch version



ı				
٠			$\mathbf{D} \mathbf{A}$	MPF 44 TF
ı	MP	<b>- 44</b>	БА	MPF 44 IF
п				

Lenght	1640 - 64,5	2403 - 94,5	mm - in
Width	770 - 30,3	1252 - 49,3	mm - in
Heigh	1076 - 42,4	1440 - 56,7	mm - in
Weight	830 - 1844	860 - 1911	kg - lbs
	Noise power level 97 LwA		

Dealer:

# OPTIONALS:

#### SITE TOW VERSION

This drawing is only a reference and is not indicatly for the installation. For more information, you may contact your local dealer or **mase** generators S.p.A.

mase generators S.p.A. reserves the right to change the design or specifications without notice and without any obligations or liability whatsoever For more information, you may contact your local mase dealer.

